RAMS of Railway Infrastructure A Review

Rachmad Indrakusuma*, Yunendar Aryo Handoko

Engineering Department, Faculty of Mechanical and Aerospace Engineering, Institut Teknologi Bandung,

Indonesia

Email: *23122030@mahasiswa.itb.ac.id

DOI: https://doi.org/10.31284/j.jtm.2023.v4i2.4544

Received 20 July 2023; Received in revised 8 August 2023; Accepted 15 August 2023; Available online 19 August 2023 Copyright: ©2023 Rachmad Indrakusuma, Yunendar Aryo Handoko

License URL: https://creativecommons.org/licenses/by-sa/4.0

Abstract

RAMS is crucial for assuring the correct functioning of railway transportation, which is a critical mode of transit for both passengers and products. The paper provides a comprehensive overview of the components and theory of RAMS and highlights commonly used methods in each discipline. The benefits and sustainability of RAMS and complementary disciplines such as Life Cycle Cost (LCC) are also discussed. The integration of RAMS and LCC can provide railway companies and passengers with numerous benefits. The RAMS methodology consists of four essential components: availability, maintainability, safety management, and reliability. While implementing RAMS, businesses must consider potential obstacles such as limited data and resources. To foster an environment conducive to RAMS implementation, businesses need government and industry support. Future research must be conducted on optimizing assets across the entire railway system, and RAMS and LCC requirements must be digitized within the asset system.

Keywords: Infrastructure, Life Cycle Cost, Railway, RAMS

1. Introduction

Railway transportation is a critical mode of transport for both passengers and goods, and it requires a safe, reliable, and efficient operation. Therefore, it is crucial to ensure the reliability, availability, maintainability, and safety (RAMS) of railway systems to guarantee their proper functioning. The RAMS concept is a crucial aspect of railway infrastructure management that has been the subject of numerous studies in recent years. This paper aims to review the existing literature on RAMS analysis of railways.

Typically, railway infrastructure spans a vast geographic area and consists of various components (considering Indonesia's approximately 6.959 km of track) and many items (rails, bridges, viaducts, tunnels, signaling). To primary a high degree of safety, the railway firm must abide by the safety norms set down in certain countries [1], which define maintenance practices and even frequency requirements for preventative maintenance [2]. To be more competitive with other modes of transportation, railway businesses are split into those that provide infrastructure services and transportation services, respectively [3].

The following components that make up the RAMS technique consist of reliability, availability, maintainability, and safety, four of the most important aspects of railway asset management [4]. Reliability is a system's capacity to operate continuously and without error. The capability of a system to be utilized when necessary is referred to as its availability. Maintainability is the capacity of a system to be restored or maintained without difficulty. Safety is a system's capacity to function without compromising humans or the environment. With the use of systems engineering, RAMS is an engineering science that incorporates these four components into a system's fundamental design attributes. This method is extremely beneficial for the development of

transportation maintenance systems in identifying significant early failures and maintaining the necessary level of safety [5]. SNI IEC 62278-2002 Standard The Specification and Demonstration of Reliability, Availability, Maintainability, and Safety [6], also known as RAMS Railway Applications, offers instructions on the future use of RAMS analysis in Indonesia's railway industry.

In conclusion, the paper provides an exhaustive overview of RAMS's components and the underlying theory, as well as a discussion of some commonly employed methodologies in each RAMS component discipline. In addition, the paper discusses the advantages and viability of RAMS as well as complementary disciplines such as Life Cycle Cost (LCC). As the deployment of RAMS in the Indonesian railway industry is still in its infancy. The paper presents an excellent opportunity for researchers to construct and develop a more effective, standardized, and broadly applicable RAMS methodology for the railway industry.

2. Background

The advent of the railway revolutionized transportation, making it possible to move goods and passengers over long distances efficiently. Over the centuries, railways have evolved in response to changing technological capabilities and societal needs [7]. The first rail systems, utilizing horse-drawn wagons on wooden or metal tracks, have transformed into today's high-speed rail networks operating on complex track systems with advanced signaling and control technologies. The constant need for safer, more reliable, and more efficient transport systems necessitates continuous improvements and developments in railway infrastructure [8].

In today's world, railway infrastructure forms the backbone of many countries' transportation systems. It includes tracks, bridges, tunnels, signaling systems, and stations, each of which plays a critical role in ensuring smooth, efficient operations [9]. However, maintaining this vast and complex infrastructure presents significant challenges. Aging infrastructure, increasing passenger and freight demands, and the pressure to maintain safety and efficiency all contribute to the complexities of modern railway infrastructure management.

2.1. Definition of RAMS Concepts

In a broad sense, reliability is the capacity of a system or component to execute its intended function under specified conditions for a specified period of time. Reliability in the context of railway infrastructure refers to the performance consistency of all components, including tracks, bridges, tunnels, and signaling systems [10]. A highly reliable railway system has fewer breakdowns and interruptions, resulting in efficient service delivery and high customer satisfaction. It has a direct effect on the operational costs of the system, with more reliable systems typically requiring less frequent and less costly maintenance interventions.

Availability is the degree to which a system is prepared to execute its required function whenever it is requested. In the railway context, availability relates to how often the railway infrastructure is ready for its intended use. High availability means that railway services are not frequently interrupted due to failures, leading to better adherence to timetables and higher levels of customer service [11]. Availability is often improved through preventive maintenance strategies and quick, efficient responses to any system failures.

Maintainability relates to the ease with which a system or component can be retained or restored to a specified condition after it has undergone a failure. In railway infrastructure, this is about how easily and quickly the tracks, bridges, tunnels, and signaling systems can be repaired or serviced when they break down. High maintainability means that any necessary maintenance can be carried out quickly and efficiently, minimizing the downtime of railway services and ensuring a consistent, high level of service [12].

Safety is the capability of a system to operate without causing unacceptable risks or harm to people, property, or the environment. Within railway infrastructure, safety encompasses the strategies and measures put in place to protect passengers, staff, and the public from risks associated with railway operations. A safe railway system carefully manages potential hazards, employs rigorous safety standards, and is designed with safety-critical features to mitigate risks [13].

By understanding these core principles of RAMS, railway infrastructure managers can better assess the performance of their systems and identify areas that need improvement or attention, resulting in a more efficient, safer, and reliable railway service.

2.2. Importance of RAMS in Railway Infrastructure Management

Reliability in the context of railway infrastructure refers to the probability that a system or component will execute its intended function under specified conditions and for a specified time without failing. This is crucial as it ensures continuous, efficient operation, reducing instances of unforeseen breakdowns, delays, and disruptions. Reliable railway infrastructure ensures punctuality and adherence to service timetables, leading to customer satisfaction and trust, and it plays a vital role in maintaining the commercial viability of railway operations [14].

Availability pertains to the readiness of the railway system to perform its function when required. This is key in railway operations where adherence to schedules is of paramount importance. A high level of system availability means fewer service interruptions, ensuring consistent service delivery, which in turn builds consumer confidence [15]. It is also worth noting that high availability often translates into better use of resources and increased operational efficiency.

Maintainability is the simplicity and quickness with which a system's operational status can be restored after a malfunction. It involves the design of systems for easier maintenance and the availability of resources needed for repair tasks. Efficient maintainability minimizes the downtime of railway services during maintenance activities, thus maximizing operational time and reducing the potential for service disruptions, which could result in customer dissatisfaction and financial loss [16].

Safety is the risk reduction aspect of RAMS that pertains to the system's ability to operate without causing unacceptable harm to people, property, or the environment. In railway systems, safety includes infrastructure safety, operational safety, and systemic safety to prevent accidents and incidents. Safety is a non-negotiable aspect of railway operations, considering the high potential risks involved, making it a priority in railway infrastructure management [17].

In summary, RAMS principles are the underpinning elements of railway infrastructure management, which serve to enhance system performance, operational efficiency, and user safety while also reducing costs and potential risks. By employing these principles, the railway infrastructure can achieve and maintain a high level of service quality, meet user demands, comply with regulatory requirements, and contribute positively to sustainable transport development.

3. Railway Infrastructure Components

3.1. Track

In the RAMS (Reliability, Availability, Maintainability, and Safety) process of railway track components, several key elements contribute to the overall performance and effectiveness of the track system. These components include rails, sleepers, ballast, and sub-ballast as shown in Figure 1.

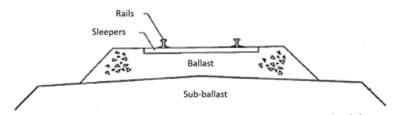


Figure 1. Railway Track Component

3.1.1. Rails

Rails are the primary load-bearing component of the track system. They provide a smooth and stable surface for trains to travel on [18]. The reliability of rails is crucial in ensuring the safe and efficient operation of the railway. Regular inspections are conducted to detect any signs of wear, cracks, or defects that may compromise their structural integrity. Proper maintenance, such as rail grinding or replacement, is essential to maintain the reliability of the rails and prevent derailments or track failures. Track disruptions can cause delays and service disruptions. Regular maintenance, including inspections and repairs, ensures high availability. Efficient maintenance is essential for ongoing safe operations. Track design should allow for easy access and quick repairs to minimize downtime. Regular inspections and prompt repairs enhance track safety. Track-side safety measures further contribute to overall safety. Emphasizing reliability, availability, maintainability, and safety through proper design, regular inspections, and efficient maintenance practices ensures the smooth and safe operation of the railway network.

3.1.2. Sleepers

Sleepers, also known as ties, are horizontal components that support the rails and distribute the load from the trains to the track bed [19]. They provide stability and maintain the gauge (distance between rails) of the track. The reliability of sleepers is essential for maintaining track alignment and preventing rail movement. Regular inspections and maintenance activities, such as replacing damaged or worn-out sleepers, are necessary to ensure their reliability and structural integrity. Damaged or deteriorated sleepers can lead to track instability and require immediate replacement to prevent service disruptions. Regular inspections and proactive replacement programs help maintain high sleeper availability. Proper maintenance practices, such as adjusting fastenings and monitoring for decay or rot, contribute to improved maintainability. Sleepers play a critical role in track safety. Damaged or deteriorated sleepers can compromise track integrity, leading to derailments or other hazardous situations. Regular inspections and proactive maintenance help identify and address sleeper issues, enhancing overall track safety. Ensuring reliable, available, maintainable, and safe sleepers through quality materials, regular inspections, and proactive maintenance programs contribute to the overall safety and efficiency of railway operations.

3.1.3. Ballast

Ballast is a layer of crushed stone, gravel, or slag that is placed underneath the sleepers. It provides stability, drainage, and lateral resistance to the track system [19]. The reliability of ballast is crucial in maintaining proper track alignment and reducing track settlement. Regular inspections and maintenance activities, such as tamping or adding new ballast, are necessary to maintain the ballast's effectiveness and prevent track deterioration. Adequate ballast availability prevents track instability and disruptions to train operations. Effective maintenance practices minimize downtime and contribute to improved RAMS. The ballast provides a stable foundation, reducing vibrations and distributing loads. Properly maintained ballast enhances track safety, minimizing track irregularities and derailment risks. Prioritizing proper ballast design, regular inspections, and effective maintenance practices improves the RAMS of the railway system. It ensures reliable, available, maintainable, and safe tracks, enhancing overall performance and efficiency.

3.1.4. Sub-ballast

Subballast is a layer of material placed below the ballast to further enhance track stability and distribute the load [20]. It provides additional support and helps to prevent excessive deformation of the underlying soil. The reliability of subballast is important for maintaining track stability and preventing differential settlement. It should be constructed using durable materials and designed to withstand the expected loads. Regular inspections and maintenance activities, such as re-compaction or replacement of damaged sub-ballast, are necessary to ensure high availability and prevent track instabilities. The sub-ballast layer contributes to the overall safety of the railway track. It helps to distribute the loads from trains and provides a stable foundation for the track structure. A well-maintained sub-ballast layer minimizes track irregularities and reduces the risk of derailments or other safety incidents. By focusing on proper design, regular inspections, and effective maintenance practices, the reliability, availability, maintainability, and safety of the railway system can be enhanced, leading to improved performance and safety of train operations.

3.2. Bridges and Tunnels

In the RAMS (Reliability, Availability, Maintainability, and Safety) process of railway bridge building components, the product structure consists of two crucial elements: the superstructure and the substructure. Each plays a significant role in ensuring the overall reliability, availability, maintainability, and safety of the railway bridge as shown in Figure 2.

3.2.1. Superstructure

The superstructure refers to the upper portion of the bridge that carries the load of the trains and provides support for the railway track. It includes components such as girders, trusses, and deckings. The reliability of the superstructure is crucial in maintaining the bridge's stability, load-bearing capacity, and resistance to fatigue and external forces [21]. Regular inspections, structural assessments, and maintenance activities are essential to detect any signs of deterioration, such as cracks, corrosion, or fatigue, which could compromise the superstructure's reliability [22].

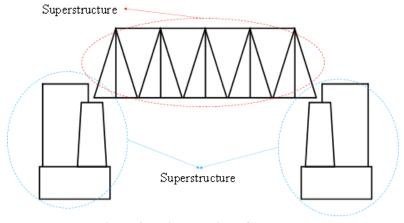


Figure 2. Railway Bridge Component

The materials used and the structural integrity of the superstructure are crucial for ensuring long-term reliability and preventing structural failures that could disrupt train operations. The availability of the bridge superstructure is essential for maintaining uninterrupted train operations. Any issues or failures in the superstructure can lead to service disruptions, delays, and potential safety hazards. Regular checks for signs of deterioration, fatigue, or damage, as well as timely repairs or reinforcements, contribute to maintaining the structural integrity of the bridge. Efficient maintenance practices minimize downtime and optimize the availability of the bridge. The design and maintenance of the superstructure should adhere to safety standards and considerations. Regular inspections, structural evaluations, and necessary repairs or upgrades ensure the safety of train operations and minimize the risk of structural failures or accidents.

3.2.2. Substructure

The substructure refers to the lower portion of the bridge that supports and distributes the load from the superstructure to the foundation. It includes components such as piers, abutments, and foundations. The reliability of the substructure is critical in maintaining the overall stability and integrity of the bridge [23]. Regular inspections and assessments of the substructure, including the condition of the piers and foundations, are necessary to detect any signs of settlement, erosion, or structural deterioration. Adequate maintenance and repair activities, such as crack sealing,

waterproofing, and reinforcing, are essential to ensure the substructure's reliability [23]. Proper design, construction techniques, and material selection are also crucial factors in enhancing the reliability of the substructure

3.3. Signaling

Railway signaling systems are crucial for the safe and efficient operation of the railway network. They control the movement of trains, ensuring they maintain safe distances and don't collide with each other or other obstacles. Several components make up these systems and influence the product's RAMS.

3.3.1. Signal

Railway signals play a vital role in railway operations, and their RAMS aspects are critical. For reliability, signals must function under all conditions, with their quality, environmental resistance, and system integrity ensuring no misinterpretations that could lead to accidents [24]. Their availability is equally crucial, requiring operational signals displaying correct information at all times, with robust systems and responsive repair teams in place for emergencies. Maintainability calls for signals to be designed for quick and easy troubleshooting, repair, and component replacement, aided by routine inspections and preventive maintenance. Safety, their primary role, demands clear and accurate information delivery with fail-safe mechanisms incorporated into the design. A signal failing should default to its most restrictive state, typically "stop" or "danger," to prevent unsafe progression. Every stage, from design and manufacturing to installation and maintenance, is executed with a focus on enhancing these four key aspects of signal performance.

3.3.2. Interlocking system

Interlocking systems are a critical part of railway signaling systems. They play a pivotal role in maintaining safety by preventing conflicting routes from being set simultaneously, which could potentially lead to accidents [24]. Interlocking systems in railways require high reliability to prevent dangerous situations, necessitating flawless operation and rigorous design and testing of components and software. They must be available and operational at all times, reverting to a safe state during failures. Despite their complexity, they must be maintainable, allowing easy problem diagnosis, component replacement, and upgrades. Safety, as their core function, ensures the prevention of conflicting movements on tracks and demands a fail-safe default configuration during uncertainties. Interlocking systems are fundamental to its design, operation, and maintenance. A well-designed and maintained interlocking system enhances the overall safety and efficiency of railway operations.

3.3.3. Switches

Switches in railway signaling systems guide trains from one track to another and significantly influence the system RAMS [25]. Reliable switches are accurately direct trains, ensuring no derailments or misrouting; their mechanical and electrical components must be robustly designed, manufactured, and tested. They should always be available, with systems in place for quick fault detection and restoration to avoid rail traffic disruptions. Regular maintenance, including inspections, lubrication, and worn parts replacement, ensures maintainability. For safety, switches are designed to minimize accidents, with fail-safe mechanisms defaulting to a predetermined position in case of failure. Focusing on these RAMS aspects throughout design, installation, operation, and maintenance enhances system performance and safety.

3.3.4. Train Protection Systems (TPS)

Train Protection Systems (TPS) are paramount for railway safety and efficiency by enforcing speed restrictions and signal aspects, significantly influencing RAMS. Reliable TPS provide accurate and timely information under all conditions, with failures potentially leading to dangerous overspeed or signal adherence failures [26]. Availability is critical, as downtime can compromise train speed control, thus increasing accident risks. Measures for quick fault detection and repair are vital. TPS, being complex systems, require regular maintenance and testing involving checks, calibration, and software updates. Safety is ensured through functionalities like automatic braking during overspeed or signal to pass at danger, with fail-safe features that default to the safest state during failures. A well-designed and maintained TPS enhances overall railway safety and efficiency.

3.3.5. Centralized Traffic Control

Centralized Traffic Control (CTC) systems are crucial components of railway operations. They facilitate remote control and monitoring of railway track switches and signals from a centralized location [27]. CTC systems must operate reliably under all conditions. It must accurately relay command signals to railway switches and signals and report back their status to the control center. CTC needs to be operational at all times to ensure safe and efficient railway operations. To ensure high availability, measures should be in place for detecting faults quickly and restoring normal operations. CTC systems, being complex, require regular maintenance to ensure they continue to function correctly. The ease of diagnosing problems and performing maintenance tasks is crucial to minimize downtime and maintain operational efficiency. The primary role of CTC systems is to ensure safe railway operations by controlling train routing and movement [28]. These systems should be designed with fail-safe features, ensuring any failure leads to the safest state. CTC systems significantly contribute to the overall RAMS of a railway system. Thus, focusing on these aspects in the design, operation, and maintenance of CTC systems can greatly enhance railway safety and efficiency.

3.3.6. Communication Systems

Railway communication systems are integral for operations, connecting signals, switches, trains, and control centers. Reliability requires accurate and timely data transmission under all conditions, with failures potentially causing dangerous situations. The systems must be continuously available redundancy measures to mitigate disruptions [29]. As complex systems, regular maintenance, including hardware and software updates, system checks, and calibrations, is necessary. They play a pivotal role in safety by transmitting critical information and should include fail-safe features [30]. In conclusion, focusing on RAMS during design, operation, and maintenance can greatly enhance railway safety and efficiency.

4. Application of RAMS in Railway Infrastructure

Railways as a crucial mode of transportation for centuries, have hinged their success on the quality and resilience of their infrastructure. This infrastructure, spanning tracks, bridges, tunnels, and signaling systems, ensures safe, efficient, and reliable rail transportation [31]. RAMS (Reliability, Availability, Maintainability, and Safety) principles applied to this infrastructure increase its effectiveness and durability. This section explores the role of RAMS in the fundamental elements of railway infrastructure management and explains how these principles govern the construction, maintenance, and overall operation of tracks, bridges, tunnels, and signaling systems. By examining the challenges and opportunities implicit in implementing RAMS in railway infrastructure, we gain insight into its vital role in the development of a robust, dependable, and secure transportation network.

4.1. Application in Track Maintenance

The tracks are the most fundamental component of the railway infrastructure, providing a smooth and stable surface on which trains can move at high speeds [32]. Tracks are typically made of steel rails laid on wooden or concrete ties, which in turn are supported by ballast, a layer of crushed stone, gravel, or slag that helps distribute the weight of the trains evenly across the tracks. The design of the tracks is critical to ensuring the safety and efficiency of rail transportation, and tracks must be inspected regularly to detect any signs of wear, damage, or instability. Monitoring

the condition of the rails, couplings, and ballast is included [33][34]. Immediate identification of wear indicators, such as excessive rail or tie deterioration, irregular ballast settlement, and track misalignment, is necessary to prevent potential dangers.

Visual evaluations, ultrasonic testing, measurements of the track's geometry, and other specialized techniques may be employed during the inspection process [35]. Through diligent monitoring and maintenance, rail operators can identify and address track defects or deficiencies before they become more severe, ensuring the continued safety and effectiveness of train operations. In addition, advancements in track technology, such as the use of continuous welded rail (CWR) or resilient materials for ties and ballast, contribute to enhanced track durability, stability, and longevity. These innovations reduce track maintenance needs and the likelihood of track failure.

Reliability, Availability, Maintainability, and Safety (RAMS) principles have significant implications for railway track maintenance. The reliability of the track system is ensured by regular and rigorous inspections to identify any track deformations, rail wear, and other potential issues. Predictive maintenance technologies powered by data analysis enable railway managers to anticipate potential issues and schedule maintenance tasks efficiently, ensuring high availability and minimizing service disruptions. Maintainability is improved through the use of modern machinery and maintenance techniques that facilitate swift and efficient replacement or repair of track components. Safety is a paramount concern in track maintenance, with stringent standards in place for track construction and maintenance to minimize risks of derailments and other accidents.

4.2. Bridges and Tunnels

Bridges and tunnels, as integral components of the railway infrastructure, have a pivotal role in enabling trains to navigate through or across various natural and man-made barriers [36]. They encounter unique maintenance and safety challenges due to their structural complexity and exposure to diverse environmental conditions. The application of RAMS principles to these structures helps in effectively managing these challenges.

The reliability of bridges and tunnels is ensured through regular structural evaluations, which allow for the timely detection and rectification of any wear and tear or damage [37]. This proactive approach helps to prevent significant malfunctions that could disrupt railway operations or pose safety risks. By conducting regular assessments, railway managers can ensure the structural integrity of bridges and tunnels, minimizing the risk of failures and ensuring the safe and uninterrupted operation of the railway system.

The maintenance strategies implemented play a crucial role in ensuring the availability of railway infrastructure structures, such as bridges and tunnels, throughout their expected lifespan [38]. By adopting effective maintenance procedures that include vigilant monitoring and early detection of signs of deterioration, railway operators can proactively address potential issues and ensure the continuous functionality of these structures. Timely maintenance interventions contribute significantly to maintaining the availability of railway infrastructure, minimizing disruptions, and ensuring the reliability of the transportation system.

Maintainability, on the other hand, is enhanced by employing innovative materials and designs that allow for easy repair and maintenance of these structures [39]. By adopting such approaches, railway operators can efficiently address any issues that arise and minimize downtime. Continuous advancements in technology and materials also contribute to the development of more robust and resilient bridge and tunnel infrastructure, further enhancing their maintainability and overall performance.

Lastly, safety is a paramount concern in the design and maintenance of bridges and tunnels [40]. Rigorous construction and inspection standards are upheld to minimize safety risks, thus ensuring that these structures can withstand the enormous stresses inflicted by large railway cargoes and extreme environmental conditions. In summary, the application of RAMS principles to the maintenance and management of bridges and tunnels is crucial for ensuring their longevity and the overall safety and reliability of railway operations.

4.3. Signaling Systems

Signaling systems are the nerve center of railway operations, providing crucial real-time data on train movement, speed, and location. It is essential to apply RAMS (Reliability, Availability, Maintainability, and Safety) principles to ensure their optimal performance.

Reliability in signaling systems is upheld by maintaining highly dependable operations, which involves consistent delivery of accurate and timely signal information. These systems consist of track circuits, signals, and interlockings, each of which plays an important role in railway regulation. Track circuits are embedded electrical circuits that detect train presence and provide vital information for safe train separation and collision prevention. Signals provide train operators with visual indications of the safety of their movement, while interlockings are complex control systems that coordinate train routes to avoid collisions.

To ensure the availability of railway systems, routine testing and maintenance practices are essential in keeping the system in proper working condition when required [41]. Proactive maintenance approaches significantly reduce the probability of equipment failures or malfunctions, thereby preserving the system's availability and minimizing service interruptions. By implementing regular maintenance schedules, conducting inspections, and utilizing condition monitoring techniques, railway operators can identify and address potential issues in a timely manner. This proactive approach contributes to the overall reliability and availability of the railway system, ensuring uninterrupted and efficient service.

Maintainability in railway infrastructure focuses on efficient troubleshooting and repair processes, which are facilitated by the use of readily maintainable systems and components [42]. This approach enables prompt resolution of problems, enhancing the overall performance of the system and preventing extended periods of downtime. By utilizing components and designs that are easily serviceable, railway operators can minimize the time required for repairs and maintenance activities, ensuring a consistent and high level of service reliability.

Safety in signaling systems is ensured through adherence to strict safety standards, which include the implementation of fail-safe design principles [38]. These principles guarantee that any system failure will result in the safest possible state, minimizing risks to passengers, staff, and the public. Additionally, considerations such as track geometry, train speeds, and the complexity of the railway network are crucial in the design and implementation of signaling systems that prioritize safety. By incorporating robust safety measures, railway operators can create a secure operating environment that mitigates potential hazards and ensures the overall safety of railway operations.

In conclusion, RAMS principles serve a crucial role in sustaining the functionality and integrity of signaling systems. By prioritizing proper design, adherence to safety standards, and routine maintenance, they contribute to the safety and dependability of railway networks as a whole.

5. RAMS Analysis

5.1. Components of RAMS Analysis

5.1.1. Reliability Analysis

Reliability is the probability that an item will perform as intended under specified conditions over a specified time period [43]. Another definition of reliability is the capacity of an item to begin and continue functioning until its purpose and mission are accomplished [44]. Reliability means the probability of an item with a known failure rate not failing over a specified time.

The quality of a product has a direct impact on its dependability. One of the most crucial factors to take into account while a product is being designed, tested, and used is this criterion [22]. As the duration of operation increases, reliability declines as a function of time. Due to the high acquisition cost of each railway asset, it is essential to employ a product or system with high dependability for an extended period of time.

In addition to a technical definition, train operationality may be used to describe railway dependability. The dependability of a railway was examined by M. Vromans (2005) using train

punctuality [45]. When a train can operate correctly continuously, enabling the timely delivery of products and other services, it is said to be dependable.

Reliability is the probability that a product will perform a required function without failure under specified conditions for a specified period of time [46], according to Durivage, M. A. This view states that analyzing the failure behavior of a system or component is necessary to analyze its dependability. The failure event would be collated, tabulated, and stochastically displayed in order to comprehend and compute the relevant information.

A population of items or systems must be monitored over time to determine the likelihood of failure. Gerokostopoulos et al. (2015) provided an estimation method and a risk management strategy for determining the sample size of a research study [47]. With sufficient data, it is possible to generate a Probability Density Function (PDF) of a failure occurrence. Time To Failure (TTF) or the amount of time it takes for a particular sample to fail will be included in the PDF's data. The collected data on a product's durability are used to determine its lifespan. In the field of Life Data Analysis (LDA), the exponential, lognormal, and Weibull distributions are recognised as failure distributions that most likely match the collected data [48].

The exponential distribution and the Weibull distribution are effective methods for calculating the probability of a railway track's dependability. Due to its constant failure rate and lack of information requirements, the exponential distribution is useful for predicting the reliability of a system when there are no historical data regarding its operation [49]. Using the exponential method to model the railway track failure rate. In poisson processes, where events occur continuously and independently at a constant average rate, the exponential distribution is frequently used to describe the time between events [50]. In the context of rail infrastructure, assuming that the failure rate is constant over time, the exponential distribution is an appropriate choice for modeling the failure rate. The reliability calculation using the exponential distribution method is as follows:

$$\lambda = \frac{Number of failure}{Operating time} (1)\lambda = h(t) = \frac{f(t)}{R(t)} (2)f(t) = \lambda e^{(-\lambda t)} (3)F(t) = 1 - e^{(-\lambda t)} (4)R(t) = e^{(-\lambda t)} (5)MTBF = \frac{Total time of operation (uptime)}{Number of failures} (6)MTBF = \frac{1}{\lambda} (7)MTTF = \frac{Total time of operation (uptime)}{Number of components} (9)$$

Where,

e = Euler's number

 λ = Constant failure rate

h(t) = Hazard rate

f(t) = Probability density function

F(t) = Cumulative density function

R(t) = Reliability function

MTBF = Mean Time Between Failure (for repairable components)

MTTF = Mean Time To Failure (for nonrepairable components)

Due to its constant failure rate, an exponential pdf is used to predict system reliability in the absence of operational history [51].

5.1.2. Availability Analysis

Availability is the proportion of time during a specified period that a system or component is operational and available for use. Simes (2018) defines availability as the proportion of time a system is genuinely available relative to the time it should be available [52]. Administrators of railroads must ensure that the route is in a functional condition for rail passengers. To increase the level of track availability, effective maintenance management is required. Maintenance can prolong the useful life of railway track assets and prevent damage that can cause delays or cease railway operations. In addition, periodic performance evaluations of railway track systems and assets are conducted to identify issues and implement the necessary corrections. Important to reliability engineering and maintenance is the availability of rail infrastructure [53].

Availability consists of an uptime function, which is when the system is operational, and an outage function, which is when the system is not operational. Figures 3 and Table 1 show availability graphs and factors for the preparation of uptime and outage functions respectively.

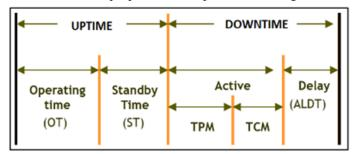


Figure 3. Uptime and Downtime of Railway Operation

Table 1. Parameter Availability

Parameter Symbol	Symbol	Dimension
AVAILABILITY	А	
INHERENT	$\mathbf{A}_{\mathbf{i}}$	DIMENSIONLESS
Operational	\mathbf{A}_0	
FLEET AVAILABILITY	FA	DIMENSIONLESS
Schedule	SA	DIMENSIONLESS
Adherence		

Important to the train operation of a railway asset manager is availability. The number of inoperable rolling stock must be kept to a minimum for the efficient operation of the line. Additionally, the electrical component of the rolling stock and the power traction must be operational. There is a close connection between availability, dependability, and availability [37], [54]. Availability is the aggregate of the total time the system is operational or uptime and the total time it is not operational or outage.

Total amount of preventive maintenance, total amount of corrective maintenance, as well

as administrative and logistic delay time. Figure 3 depicts that availability is a combination of dependability (Uptime) and maintainability (Downtime) [55]. Uptime is the duration of time the train is operational and in reserve mode. In contrast, downtime comprises maintenance time plus any administrative or logistical delays incurred during the completion of the maintenance schedule. Depending on the asset manager's maintenance philosophy, the postponement could be either lengthy or brief. This would almost certainly impact the system's availability. Consequently, the formula for the expanded availability is :

$$A = \frac{Uptime}{Uptime + Downtime}$$
(10)

The Availability parameters are used to ensure that the rail network provides consumers with a high level of performance while maintaining safety limits [56].

5.1.3. Maintainability Analysis

The primary purpose of track maintenance and replacement is to assure safety and conform to quality standards [57]. Maintainability has a substantial impact on the availability of a system or

service. When its services are required, the best-maintained system is always reliable and available. To accomplish this, maintenance must be performed as often as required but as infrequently as possible. Train Conductor Companies (TOC) must employ the maintainability philosophy and methodology with discretion.

There are numerous maintenance planning and scheduling philosophies. Afzali et al. (2019) developed an original reliability-centered maintenance (RCM) model for electrical power distribution [57]. In this method, a reliability team thoroughly evaluates each critical component and identifies all failure modes. The maintenance needs will then be determined, and a preventive maintenance (PM) schedule will be developed.

Su et al. (2019) are researching condition-based maintenance (CBM) for the maintenance of Dutch railway tracks [58]. This is not significantly different from RBM. Unlike RBM, which determines PM through failure analyses, CBM also assesses the machine's condition. Based on continuous monitoring of the system or item's condition, only necessary maintenance is performed. This technique maximizes the asset's useful life despite requiring a small number of qualified personnel to monitor it at regular intervals [59]. Table 2 contains the supporting parameters necessary for determining maintainability.

Parameter	Symbol	Dimension
Mean Down Time	MDT	Time (distance, cycle)
Mean operating Time Between Maintenance	MTBM	Time (distance, cycle)
MTBM (corrective or preventive)	MTBM(c), MTBM(p),	Time (distance, cycle)
Mean Time to Maintain	MTTM	Time
MTBM (corrective or preventive)	MTBM(c), MTBM(p),	Time
Mean Time To Restore	MTTR	Time
Mean Repair Time	MRT	Time
Fault Coverage	FC	Dimensionless
Repair Coverage	RC	Dimensionless

Table 2. Parameter Maintainability

Maintainability in railway maintenance refers to the simplicity with which a railway line can be restored or maintained. Maintainability is typically measured by Mean Time To Repair (MTTR), which encompasses access time and repair/replacement time. Included in Mean Time Between Maintenance (MTBM) are unscheduled and preventative maintenance [60]. Maintenance is the likelihood that a particular maintenance action can be performed within a predetermined period of time, utilizing predetermined procedures and resources, under predetermined conditions of use, in order to keep a system or piece of equipment in good working order or to restore a failed system [61]. Engineering The following justifications justify maintenance:

- To design for simplicity of maintenance, thereby decreasing maintenance time and costs.
- To estimate system maintenance and outages.
- To estimate labor, hours, time, and other resources for maintenance purposes.

Maintainability is a measure of how rapidly a failed component can be repaired [62]. The parameter for maintainability, MTTR, is used to assess the efficacy of maintenance activities. Calculation of the maintenance system with MTTR is:

$$M_{S} = 1 - e^{(-\mu t)} = 1 - e^{\frac{-t}{MTTR}} (11) \ \mu = \frac{1}{MTTR} (12) \ MTTR = \frac{Total \ maintenance \ time}{Number \ of \ repairs} (13)$$

Where, t =Operating time $\mu =$ Repair or restoration rate MTTR = Mean Time To Repair

The Availability parameters are where M_s is the probability that the component is repaired within time t and MTTR is the mean time to repair.

5.1.4. Safety Analysis

A robust design with high dependability and maintenance accessibility, combined with efficient management, would result in a high safety standard for railway operations. EN 50129 evaluates railway RAMS safety as a guide for predominantly electronic systems such as signaling, communication, and processing systems [4]. Another standard that defines railway safety requirements is EN 50126-2 [4]. This standard, which supplements EN 50129 on safety procedures, covers additional railway applications, such as command, control, signaling, rolling stock, and fixed installations. Table 3 contains the supporting parameters required to determine security.

Table 3. Parameter Safety

Parameter	Symbol	Dimension
Hazard rate	H(t)	1/time, 1/distance, 1/cycle
Probability of Wrong-side-failure	Pwsf	Dimensionless
Active time to return to safe state	-	time

Wang et al. (2021) investigate the technique for safety analysis using the cusp catastrophe model. This method describes the dynamic process of railway system safety and considers safety's emergent property. Liu et al. (2020) propose a comprehensive model method for describing the dynamic process of railway system safety that takes into account the emergent property of safety [63]. Liu et al. (2020) propose a model that combines the Analytic Hierarchy Process (AHP) and the Maximum Entropy Method (MEM) [64].

In another context, safety is the liberation of a technical system from an untenable risk of damage. During the lifecycle of a system, safety is the requirement to cause no damage to people, the environment, or other assets. Standard safety parameters for trajectories include Mean Time Between Hazardous Failure (MTBHF), Mean Time Between Safety System Failure (MTBSF), and Hazard level H(t) [65].

5.2. RAMS Analysis Techniques

5.2.1. Failure Mode and Effect Analysis (FMEA)

Failure Mode and Effect Analysis (FMEA) is a qualitative analysis technique used to identify potential failures in a system or component and to determine their impact or repercussions. This method also facilitates the determination of preventive and corrective actions that can be taken to prevent or mitigate the effects of such failures [66].

FMEA analysis can be performed using a combination of severity, occurrence, and detectability values. The sum of these values is referred to as the Risk Priority Number (RPN). The RPN with the highest score in this evaluation represents the highest risk area, and the underlying cause must be mitigated [44].

5.2.2. Failure Modes, Effects, and Criticality Analysis (FMECA)

Failure Modes, Effects, and Criticality Analysis (FMECA) is an extension of Failure Modes and Effects Analysis (FMEA) that seeks to determine the severity of failure modes and

prioritize preventive actions by combining measurements of severity and frequency of occurrence, also known as criticality [67]. FMECA is very useful for enhancing system design and decreasing the risk of failure during operation, thereby enhancing system safety and reliability [67].

The FMECA method consists of two distinct methods: the FMEA method to determine the RPN, followed by Criticality Analysis (CA) to obtain the criticality value, and then the criticality value of each failure mode ranked from largest to smallest [67]. To facilitate the results of FMECA analysis, a criticality matrix can be used to identify and compare each failure mode with the others based on severity and frequency [44].

5.2.3. Fault Tree Analysis

Fault Tree Analysis (FTA) is a risk assessment technique that depicts the most probable potential failures of railway track assets and their possible causes. FTA aids in determining the cause of a specific event and offers guidance on how to prevent it from occurring in the future, thereby reducing the probability of failure and enhancing system reliability [68].

FTA is a methodical procedure for modeling top events (TE), which are undesirable system malfunctions. FTA entails the combination of multiple basic events (BE) as the premise for constructing TE occurrence scenarios. FTA analysis is depicted in a graphical form known as a fault tree (FT) that illustrates the relationship between the TE, intermediate event (IE), and BE through the use of gate symbols [25]. During a fault tree (FT) analysis, the TE is identified by identifying its direct cause, which is then analyzed until it reaches the BE. Each block in the FTA analysis also has a probability of failure (P) value, so the formula for calculating reliability or unreliability is identical to that used in the Reliability Block Diagram analysis [69]. If the system being analyzed is extremely complex, FT can be subdivided into smaller FT and incorporated with BE via a transfer gate. This is done to facilitate the FT analysis and help identify the necessary precautions to reduce the risk of system failure.

6. Life Cycle Cost Analysis (LCC)

LCC is an analytical technique used to evaluate the total cost of a system or asset over its entire life cycle, including acquisition, operation, maintenance, and disposal costs, with the objective of optimizing costs to attain a specific output [70]. In addition, LCC can be utilized to evaluate the cost-effectiveness of various design alternatives and to make performance and cost trades [71]. LCC analysis is a crucial instrument for decision making. LCC analysis seeks to determine which investment alternatives (that meet the specified performance requirements) offer the most advantageous long-term pricing/financing [72]. It is essential when deciding on new assets (replacement or new acquisition), emphasizes the significance of locked-in costs, such as R&D, and offers three significant advantages. All costs associated with the asset become transparent, allowing for the analysis of business functions. Low R&D costs can lead to high maintenance costs in the future, and differences in early stage expenditures enable accurate revenue forecasting [73].

RAMS determines the technical parameters for determining the reliability, availability, maintainability, and safety of a railway throughout its life cycle, whereas LCCA determines if the investment in meeting RAMS requirements is leveraged or if a viable alternative exists [74]. LCCA can be conducted from the conceptual phase through operation and decommissioning, similar to RAMS. Any identified parameter and risk would have a cost attribute; therefore, RAMS must define alternatives or other options [75]. Both LCCA and RAMS are required to make the optimal choice concerning a railway undertaking or operation.

In general, LCCA is carried out in phases. The first phase consists of defining objectives, developing hypotheses, gathering all source materials, and preparing input data. In the second phase, RAMS parameter preparation and analysis are conducted for each proposed variant. Later, the LCC model is developed using the initial RAMS parameter and assumption as a foundation. The model is analyzed and calculations are conducted during the fourth phase. In the fifth stage, the analysis's results are reconsidered. The model and calculation will then be validated in the sixth and

final phase, which calls for continuous monitoring and reevaluation utilizing actual operational data.

LCC analysis seeks to determine which investment alternatives (that meet the specified performance requirements) offer the most advantageous long-term pricing/financing [72]. It is essential when deciding on new assets (replacement or new acquisition), emphasizes the significance of locked-in costs, such as R&D, and offers three significant advantages. In other words, all costs associated with the asset are made transparent, allowing for an analysis of business function linkage, for example. Low R&D costs can lead to high maintenance costs in the future, and early stage expenditure distinctions enable accurate revenue forecasting [73].

7. Integration RAMS and Life Cycle Cost

The integration of RAMS (Reliability, Availability, Maintainability, and Safety) and LCC (Life Cycle Cost) in the railway business refers to an approach that combines RAMS and LCC analysis in order to make better investment and administration decisions for railway systems [76]. RAMS emphasizes technical parameters such as the railway system's dependability, availability, maintainability, and safety. The objective of RAMS analysis is to ensure that the railway system functions reliably, is available when required, is simple to maintain, and is secure throughout its entire life cycle.

LCC, on the other hand, entails calculating the entire cost of a railway system or asset from its inception to its demise. This comprises costs associated with acquisition, operation, maintenance, and disposal. LCC analysis aims to optimize costs by attaining a predetermined output while taking into account long-term financial factors. In the railway industry, the integration of RAMS and LCC provides significant benefits [73]. By combining these two methods, investment decisions can be made taking into account both the technical aspects of RAMS and the long-term cost implications of LCC. This enables stakeholders in the railway industry to choose solutions that optimize costs while meeting predefined performance requirements.

The integration of RAMS and LCC involves assessing system performance, safety, and cost data to produce a comprehensive analysis of its lifecycle costs, which aids in the identification of corrective maintenance costs, which include disruptions caused by faults that affect the schedule and faults that do not directly affect train service [77]. This integration facilitates a more thorough evaluation of alternative railway project solutions. By evaluating RAMS parameters and contrasting the lifecycle costs of each alternative solution, stakeholders can make more informed decisions regarding the management of their railway assets. Additionally, it enables more effective utilization of resources, timely maintenance, and enhanced risk management. In the railway industry, the integration of RAMS and LCC provides a solid foundation for investment, maintenance, and operation-related strategic decision-making. Railway companies can improve the efficacy, dependability, and sustainability of their systems by incorporating both technical performance and costs into decision-making.

8. Conclusion

The application of RAMS (Reliability, Availability, Maintainability, and Safety) principles in railway infrastructure administration are crucial for assuring the safe, dependable, and efficient operation of railways. Track systems, bridges, tunnels, and signaling systems are kept reliable through routine inspections and proactive maintenance. Implementing effective maintenance procedures ensures the system's readiness whenever it is required to function. Utilizing readily maintainable components and designs that facilitate efficient troubleshooting and repair increases maintainability. Safety is prioritized through the implementation of fail-safe design principles and adherence to stringent safety standards.

By incorporating RAMS principles into railway infrastructure management, railway operators can optimize system performance, reduce disruptions, and improve overall transportation service reliability. It enables the early detection of prospective problems, allowing for opportune interventions and decreasing the likelihood of failures or disruptions. Moreover, continuous

technological and material advancements contribute to the development of a more robust and resilient infrastructure.

As the railway industry continues to evolve and confront new challenges, the importance of implementing RAMS principles increases. It enables administrators of railway infrastructure to evaluate the efficacy of their systems, identify areas for development, and effectively prioritize maintenance efforts. The railway industry can aspire for safer, more reliable, and more efficient conveyance networks by adopting RAMS principles.

The integration of RAMS and Life Cycle Cost (LCC) analysis in railway infrastructure management provides a comprehensive approach to evaluating the cost-effectiveness and sustainability of systems. By considering both operational performance and life cycle costs, decision-makers can make informed choices that optimize reliability, safety, and financial sustainability. This integrated approach facilitates critical maintenance interventions, resource allocation optimization, and informed decision-making for long-term infrastructure management and development, ensuring efficient and sustainable railway networks.

While implementing RAMS, businesses must consider a number of potential obstacles. One of the major obstacles is limited data, as businesses require accurate data to measure operational performance and implement enhancements. There are numerous obstacles to overcoming data limitations, such as insufficient data integrity and lack of historical operational data. Another obstacle is limited resources, as the implementation of RAMS necessitates substantial investments in human resources, technology, and infrastructure. There are a number of obstacles to overcoming resource barriers, including the availability of trained personnel, sophisticated technology, and a dependable system infrastructure.

In order to foster an environment conducive to RAMS implementation, businesses need government and industry support. Although implementing this concept requires a substantial investment, the long-term benefits of implementing RAMS may outweigh the investment costs. When deciding to invest, businesses should therefore consider the long-term benefits of RAMS implementation.

Future research must be conducted on asset optimization throughout the entire railway system, from facilities to infrastructure, in order to optimize these two concepts. In addition, the RAMS and LCC requirements must be digitized within the asset system. This will allow for an abundance of comparative data in the event of asset additions or asset maintenance.

Acknowledgments

The authors gratefully acknowledge the financial and other support received from the Indonesia Railway Company (PT. Kereta Api Indonesia).

References

- [1] D. den Hertog, J. I. van Zante-de Fokkert, S. A. Sjamaar, and R. Beusmans, "Optimal working zone division for safe track maintenance in The Netherlands," *Accid. Anal. Prev.*, vol. 37, no. 5, pp. 890–893, Sep. 2005, doi: 10.1016/j.aap.2005.04.006.
- [2] S. M. Famurewa, M. Asplund, M. Rantatalo, A. Parida, and U. Kumar, "Maintenance analysis for continuous improvement of railway infrastructure performance," *Struct. Infrastruct. Eng.*, vol. 11, no. 7, pp. 957–969, Jul. 2015, doi: 10.1080/15732479.2014.921929.
- [3] J. Vatn and T. Aven, "An approach to maintenance optimization where safety issues are important," *Reliab. Eng. Syst. Saf.*, vol. 95, no. 1, pp. 58–63, Jan. 2010, doi: 10.1016/j.ress.2009.06.002.
- [4] EN 50126-2-2017, BSI Standards Publication Railway Applications-The Specification and Demonstration of Reliability, Availability, Maintainability and Safety (RAMS), vol. Vol. 2. 2017.
- [5] M. Szkoda and G. Kaczor, "RAMS analysis of railway vehicles lifecycle," *J. KONBiN*, vol. 41, no. 1, pp. 83–106, Mar. 2017, doi: 10.1515/jok-2017-0005.

- [6] S. N. Indonesia and B. S. Nasional, "Aplikasi perkeretaapian Spesifikasi dan demonstrasi RAMS (reliability, availability, maintainability and safety)," vol. 2002, 2019.
- [7] Paul N. Edwards, *Infrastructure and Modernity: Force, Time, and Social Organization in the History of Sociotechnical Systems*. Citeseer, 2003. [Online]. Available: https://citeseerx.ist.psu.edu/document?repid=rep1&type=pdf&doi=ecd4a82d57bc29c63bb7 2c734e80cca76b47e41a
- [8] M. F. Ibrahim, "Improvements and integration of a public transport system: the case of Singapore," *Cities*, vol. 20, no. 3, pp. 205–216, Jun. 2003, doi: 10.1016/S0264-2751(03)00014-3.
- [9] T. Lidén, "Railway Infrastructure Maintenance A Survey of Planning Problems and Conducted Research," *Transp. Res. Procedia*, vol. 10, pp. 574–583, 2015, doi: 10.1016/j.trpro.2015.09.011.
- [10] E. Nathanail, "Framework for Monitoring and Assessing Performance Quality of Railway Network Infrastructure: Hellenic Railways Case Study," J. Infrastruct. Syst., vol. 20, no. 4, Dec. 2014, doi: 10.1061/(ASCE)IS.1943-555X.0000198.
- [11] J. Parbo, O. A. Nielsen, and C. G. Prato, "Passenger Perspectives in Railway Timetabling: A Literature Review," *Transp. Rev.*, vol. 36, no. 4, pp. 500–526, Jul. 2016, doi: 10.1080/01441647.2015.1113574.
- [12] C. Walford, "Wind turbine reliability :understanding and minimizing wind turbine operation and maintenance costs.," Albuquerque, NM, and Livermore, CA (United States), Mar. 2006. doi: 10.2172/882048.
- [13] U. C. Ehlers, E. O. Ryeng, E. McCormack, F. Khan, and S. Ehlers, "Assessing the safety effects of cooperative intelligent transport systems: A bowtie analysis approach," *Accid. Anal. Prev.*, vol. 99, pp. 125–141, Feb. 2017, doi: 10.1016/j.aap.2016.11.014.
- [14] P. Singh, Z. Elmi, V. Krishna Meriga, J. Pasha, and M. A. Dulebenets, "Internet of Things for sustainable railway transportation: Past, present, and future," *Clean. Logist. Supply Chain*, vol. 4, p. 100065, Jul. 2022, doi: 10.1016/j.clscn.2022.100065.
- [15] A. P. Patra and U. Kumar, "Availability analysis of railway track circuits," *Proc. Inst. Mech. Eng. Part F J. Rail Rapid Transit*, vol. 224, no. 3, pp. 169–177, May 2010, doi: 10.1243/09544097JRRT296.
- [16] W. Qingfeng, L. Wenbin, Z. Xin, Y. Jianfeng, and Y. Qingbin, "Development and application of equipment maintenance and safety integrity management system," J. Loss Prev. Process Ind., vol. 24, no. 4, pp. 321–332, Jul. 2011, doi: 10.1016/j.jlp.2011.01.008.
- [17] G.sciutto, Safety and Security in Railway Engineering. USA: WITPress, 2010. [Online]. Available: https://books.google.com/books?hl=en&lr=&id=7invEjRsbpUC&oi=fnd&pg=PA1&dq=Safety+and+Security+in+Railway+Engineering,+G.sciutto&ots=PO8n0Nx3CI&sig=5mluFFHFi42QH0pCwwmlNi-tfWM
- [18] A. I. Pirvan, G. C. Patru, D. C. Tranca, C. Contasel, and D. Rosner, "Infrastructure independent rail quality diagnosis and monitoring system," in 2019 18th {RoEduNet} {Conference}: Networking in {Education} and {Research} ({RoEduNet}), 2019. doi: 10.1109/roedunet.2019.8909602.
- [19] B. Indraratna, M. Babar Sajjad, T. Ngo, A. Gomes Correia, and R. Kelly, "Improved performance of ballasted tracks at transition zones: A review of experimental and modelling approaches," *Transp. Geotech.*, vol. 21, p. 100260, Dec. 2019, doi: 10.1016/j.trgeo.2019.100260.
- [20] B. Indraratna, Q. Sun, and J. Grant, "Behaviour of subballast reinforced with used tyre and potential application in rail tracks," *Transp. Geotech.*, vol. 12, pp. 26–36, Sep. 2017, doi: 10.1016/j.trgeo.2017.08.006.
- [21] G. Du and R. Karoumi, "Life cycle assessment of a railway bridge: comparison of two superstructure designs," *Struct. Infrastruct. Eng.*, vol. 9, no. 11, pp. 1149–1160, Nov. 2013, doi: 10.1080/15732479.2012.670250.
- [22] K. Kwon and D. M. Frangopol, "Bridge fatigue reliability assessment using probability

density functions of equivalent stress range based on field monitoring data," *Int. J. Fatigue*, vol. 32, no. 8, pp. 1221–1232, Aug. 2010, doi: 10.1016/j.ijfatigue.2010.01.002.

- [23] X. Fang, Y. B. Tang, L. Chen, and H. H. Li, "Embedded Durability Monitoring System A Key Part of Ensuring the Service Life of the Hong Kong-Zhuhai-Macao Bridge," *Appl. Mech. Mater.*, vol. 738–739, pp. 294–298, Mar. 2015, doi: 10.4028/www.scientific.net/AMM.738-739.294.
- [24] J. Hwang and H. Jo, "RAMS management and assessment of railway signaling system through RAM and safety activities," in 2008 International Conference on Control, Automation and Systems, Oct. 2008, pp. 892–895. doi: 10.1109/ICCAS.2008.4694619.
- [25] Q. Mahboob and E. Zio, *Handbook of RAMS in Railway Systems*. Boca Raton : Taylor & Francis, CRC Press, 2018.: CRC Press, 2018. doi: 10.1201/b21983.
- [26] M. H. F. Aly, H. Hemeda, and M. A. El-sayed, "Computer applications in railway operation," *Alexandria Eng. J.*, vol. 55, no. 2, pp. 1573–1580, Jun. 2016, doi: 10.1016/j.aej.2015.12.028.
- [27] T. Kara and M. Cengiz Savas, "Design and Simulation of a Decentralized Railway Traffic Control System," *Eng. Technol. Appl. Sci. Res.*, vol. 6, no. 2, pp. 945–951, Apr. 2016, doi: 10.48084/etasr.631.
- [28] J. Wang, J. Wang, C. Roberts, and L. Chen, "Parallel Monitoring for the Next Generation of Train Control Systems," *IEEE Trans. Intell. Transp. Syst.*, vol. 16, no. 1, pp. 330–338, Feb. 2015, doi: 10.1109/TITS.2014.2332160.
- [29] G. Caimi, M. Fuchsberger, M. Laumanns, and M. Lüthi, "A model predictive control approach for discrete-time rescheduling in complex central railway station areas," *Comput. Oper. Res.*, vol. 39, no. 11, pp. 2578–2593, Nov. 2012, doi: 10.1016/j.cor.2012.01.003.
- [30] S. Yi, H. Wang, Y. Ma, F. Xie, P. Zhang, and L. Di, "A Safety-Security Assessment Approach for Communication-Based Train Control (CBTC) Systems Based on the Extended Fault Tree," in 2018 27th International Conference on Computer Communication and Networks (ICCCN), Jul. 2018, pp. 1–5. doi: 10.1109/ICCCN.2018.8487464.
- [31] G. Santos, H. Behrendt, and A. Teytelboym, "Part II: Policy instruments for sustainable road transport," *Res. Transp. Econ.*, vol. 28, no. 1, pp. 46–91, Jan. 2010, doi: 10.1016/j.retrec.2010.03.002.
- [32] D. Cantero, T. Arvidsson, E. OBrien, and R. Karoumi, "Train-track-bridge modelling and review of parameters," *Struct. Infrastruct. Eng.*, vol. 12, no. 9, pp. 1051–1064, Sep. 2016, doi: 10.1080/15732479.2015.1076854.
- [33] J. Wei, C. Liu, T. Ren, H. Liu, and W. Zhou, "Online Condition Monitoring of a Rail Fastening System on High-Speed Railways Based on Wavelet Packet Analysis," *Sensors*, vol. 17, no. 2, p. 318, Feb. 2017, doi: 10.3390/s17020318.
- [34] X. Liu, V. L. Markine, H. Wang, and I. Y. Shevtsov, "Experimental tools for railway crossing condition monitoring (crossing condition monitoring tools)," *Measurement*, vol. 129, pp. 424–435, Dec. 2018, doi: 10.1016/j.measurement.2018.07.062.
- [35] G. Jing, X. Qin, H. Wang, and C. Deng, "Developments, challenges, and perspectives of railway inspection robots," *Autom. Constr.*, vol. 138, p. 104242, Jun. 2022, doi: 10.1016/j.autcon.2022.104242.
- [36] W. Li, H. Pu, P. Schonfeld, H. Zhang, and X. Zheng, "Methodology for optimizing constrained 3-dimensional railway alignments in mountainous terrain," *Transp. Res. Part C Emerg. Technol.*, vol. 68, pp. 549–565, Jul. 2016, doi: 10.1016/j.trc.2016.05.010.
- [37] A. K. Agrawal, V. M. S. R. Murthy, and S. Chattopadhyaya, "Investigations into reliability, maintainability and availability of tunnel boring machine operating in mixed ground condition using Markov chains," *Eng. Fail. Anal.*, vol. 105, pp. 477–489, Nov. 2019, doi: 10.1016/j.engfailanal.2019.07.013.
- [38] A. Crespo Marquez and J. N. D. Gupta, "Contemporary maintenance management: process, framework and supporting pillars," *Omega*, vol. 34, no. 3, pp. 313–326, Jun. 2006, doi: 10.1016/j.omega.2004.11.003.
- [39] M. Catelani, L. Ciani, G. Guidi, and G. Patrizi, "Maintainability improvement using

allocation methods for railway system," ACTA IMEKO, vol. 9, no. 1, p. 10, Mar. 2020, doi: 10.21014/acta_imeko.v9i1.733.

- [40] Z. Huang *et al.*, "Resilience assessment of tunnels: Framework and application for tunnels in alluvial deposits exposed to seismic hazard," *Soil Dyn. Earthq. Eng.*, vol. 162, p. 107456, Nov. 2022, doi: 10.1016/j.soildyn.2022.107456.
- [41] C. Du, S. Dutta, P. Kurup, T. Yu, and X. Wang, "A review of railway infrastructure monitoring using fiber optic sensors," *Sensors Actuators A Phys.*, vol. 303, p. 111728, Mar. 2020, doi: 10.1016/j.sna.2019.111728.
- [42] A. T. AKS Jardine, *Maintenance, Replacement, and Reliability: Theory and Applications*. CRC Press, 2006. doi: 10.1201/9780429021565.
- [43] Wollny S., "Reliability, Availability, Maintainability, Safety (RAMS) and Life Cycle Costs (LCC)," Eastern-European Journal of Enterprise Technologies, 2017. http://www.otp.go.th/uploads/tiny_uploads/Public/2560/04-April/10-25590915-EuropeRailS tandard.pdf
- [44] M. Modarres, M. P. Kaminskiy, and V. Krivtsov, *Reliability Engineering and Risk Analysis*. 2009. doi: 10.1201/9781420008944.
- [45] Michiel Vromans, *Reliability of Railway Systems*. Erasmus University Rotterdam, 2005.
- [46] D. W. B. Roger W. Berger, *The Certified Quality Engineer Handbook*. ASQ Quality Press, 2006.
- [47] P. D. Athanasios Gerokostopoulos, Huairui Guo, Ph. D. & Edward Pohl, "Determining the Right Sample Size for Your Test: Theory and Application," Annual RELIABILITY and MAINTAINABILITY Symposium, pp. 1–22, 2015, [Online]," 2015. available: https://www.weibull.com/pubs/2015 RAMS right sample size.pdf
- [48] HBM Prenscia, "Life Data Analysis (Weibull Analysis)," *HOTTINGER BRUEL & KJAER INC*, 2021. https://www.weibull.com/basics/lifedata.htm
- [49] Ahmad Kamal M. Nor, Srinivasa R. Pedapati, and Masdi Muhammad, "Reliability engineering applications in electronic, software, nuclear and aerospace industries: A 20 year review (2000--2020)." 2021. doi: https://doi.org/10.1016/j.asej.2021.02.015.
- [50] Y. M. Jidayi, "Reliability Improvement of Railway Infrastructure," *MEng Thesis*, no. March, 2015.
- [51] Y. Tian, Y. Wang, X. Jin, and Z. Huang, "Identifying explicit expression of response probability density of nonlinear stochastic system: Information-theoretic method," *Mech. Syst. Signal Process.*, vol. 143, p. 106839, Sep. 2020, doi: 10.1016/j.ymssp.2020.106839.
- [52] M. Banar and A. Özdemir, "An evaluation of railway passenger transport in Turkey using life cycle assessment and life cycle cost methods," *Transp. Res. Part D Transp. Environ.*, vol. 41, pp. 88–105, Dec. 2015, doi: 10.1016/j.trd.2015.09.017.
- [53] C. Stenström, A. Parida, and U. Kumar, "Measuring and monitoring operational availability of rail infrastructure," *Proc. Inst. Mech. Eng. Part F J. Rail Rapid Transit*, vol. 230, no. 5, pp. 1457–1468, Jun. 2016, doi: 10.1177/0954409715592189.
- [54] G. Barone and D. M. Frangopol, "Life-cycle maintenance of deteriorating structures by multi-objective optimization involving reliability, risk, availability, hazard and cost," *Struct. Saf.*, vol. 48, pp. 40–50, May 2014, doi: 10.1016/j.strusafe.2014.02.002.
- [55] D. Cevasco, S. Koukoura, and A. J. Kolios, "Reliability, availability, maintainability data review for the identification of trends in offshore wind energy applications," *Renew. Sustain. Energy Rev.*, vol. 136, p. 110414, Feb. 2021, doi: 10.1016/j.rser.2020.110414.
- [56] M. A. Muhammed Nor, A. F. Yusop, M. A. Hamidi, M. N. Omar, N. A. A. Ha-Mid, and W. M. W. Mohamed, "Alternative Railway Tools and Sustainability in RAMS: A Review," 2022.
- [57] M. Sedghi, O. Kauppila, B. Bergquist, E. Vanhatalo, and M. Kulahci, "A taxonomy of railway track maintenance planning and scheduling: A review and research trends," *Reliab. Eng. Syst. Saf.*, vol. 215, p. 107827, Nov. 2021, doi: 10.1016/j.ress.2021.107827.
- [58] Z. Su, A. Jamshidi, A. Núñez, S. Baldi, and B. De Schutter, "Integrated condition-based track maintenance planning and crew scheduling of railway networks," *Transp. Res. Part C*

Emerg. Technol., vol. 105, pp. 359-384, Aug. 2019, doi: 10.1016/j.trc.2019.05.045.

- [59] A. Consilvio, A. Di Febbraro, R. Meo, and N. Sacco, "Risk-based optimal scheduling of maintenance activities in a railway network," *EURO J. Transp. Logist.*, vol. 8, no. 5, pp. 435–465, Dec. 2019, doi: 10.1007/s13676-018-0117-z.
- [60] F. G. Praticò and M. Giunta, "An integrative approach RAMS-LCC to support decision on design and maintenance of rail track," in *10th International Conference on Environmental Engineering, ICEE 2017*, 2017. doi: 10.3846/enviro.2017.144.
- [61] N. B. N. Isha, "EFFECT ANALYSIS OF RELIABILITY, AVAILABILITY, MAINTAINABILITY AND SAFETY (RAMS) OF TRAIN OPERATION," 2015.
- [62] J. Litherland, G. Calvert, J. Andrews, S. Modhara, and A. Kirwan, "An Alternative Approach to Railway RAMS: Development of an Extended RAMS Framework," *Infrastruct. Asset Manag.*, pp. 1–10, Feb. 2021, doi: 10.1680/jinam.20.00002.
- [63] Y. Wang, S. Y. M. Liu, L. Cho, K. Lee, and H. Tam, "A method of railway system safety analysis based on cusp catastrophe model," *Accid. Anal. Prev.*, vol. 151, p. 105935, Mar. 2021, doi: 10.1016/j.aap.2020.105935.
- [64] C. Liu, S. Yang, Y. Cui, and Y. Yang, "An improved risk assessment method based on a comprehensive weighting algorithm in railway signaling safety analysis," *Saf. Sci.*, vol. 128, p. 104768, Aug. 2020, doi: 10.1016/j.ssci.2020.104768.
- [65] F. Giammaria Praticò and M. Giunta, "An Integrative Approach RAMS-LCC to Support Decision on Design and Maintenance of Rail Track," in *Proceedings of 10th International Conference "Environmental Engineering*," Aug. 2017. doi: 10.3846/enviro.2017.144.
- [66] M. Sitarz, K. Chruzik, and R. Wachnik, "Aplication of RAMS and FMEA methods in safety management system of railway transport," *J. Konbin*, vol. 24, no. 1, pp. 149–160, 2012, doi: 10.2478/jok-2013-0061.
- [67] D. Mulyasari, I. W. Suweca, and R. Setiawan, "Penerapan Metode Failure Mode, Effect And Criticality Analiysis (Fmeca) Pada Rem Mekanik Sub Komponen Alat Angkut Konveyor Rel," Sist. J. Ilm. Nas. Bid. Ilmu Tek., vol. 7, no. 1, pp. 1–4, 2019, doi: 10.53580/sistemik.v7i1.4.
- [68] Z. Peng, Y. Lu, A. Miller, C. Johnson, and T. Zhao, "Risk Assessment of Railway Transportation Systems using Timed Fault Trees," *Qual. Reliab. Eng. Int.*, vol. 32, no. 1, pp. 181–194, Feb. 2016, doi: 10.1002/qre.1738.
- [69] PT. Kereta Api Indonesia (Persero), "BUKU PEGANGAN Systems Engineering dan Reliability, Availability, Maintainability dan Safety (RAMS) Teori dan Aplikasinya," 2019.
- [70] M. A. Muhammed Nor, A. F. Yusop, M. A. Hamidi, M. N. Omar, N. A. A. Ha-Mid, and W. M. W. Mohamed, "Alternative Railway Tools and Sustainability in RAMS: A Review," 2022. doi: 10.1007/978-981-19-1577-2_40.
- [71] J. J. A. Van Den Breemer, S. H. S. Al-Jibouri, K. T. Veenvliet, and H. W. N. Heijmans, "RAMS and LCC in the design process of infrastructural construction projects: an implementation case."
- [72] I. Ansori, "Analisis Reliability Availability Maintainability Safety (RAMS) dan Life Cycle Cost (LCC) Kereta Cepat Indonesia," 2022.
- [73] C. Parra, "Review of the basic processes of a Maintenance and Reliability Management Model PROJECT: Design and Construction of the Third Set of Locks in the ACP Optimización de la Gestión del Mantenimiento y Análisis crítico de Indicadores de Benchmarking bajo el enfoque integral de la Gestión de Activos (ISO 55000). View project Optimización de la Gestión del Mantenimiento y Análisis crítico de Indicadores de Benchmarking bajo el enfoque integral de la Gestión de Activos (ISO 55000). View project," 2015, doi: 10.13140/RG.2.2.16830.10566.
- [74] B. Ripke, Guideline for LCC and RAMS analysis. INNOTRACK, 2006.
- [75] M. Satora and M. Szkoda, "Method for effectiveness assessment of rolling stock investments using LCC (Life Cycle Cost) analysis," *Transp. Econ. Logist.*, vol. 80, pp. 217–224, Dec. 2018, doi: 10.26881/etil.2018.80.22.

- [76] A. Zoeteman, "Life cycle cost analysis for managing rail infrastructure: Concept of a decision support system for railway design and maintenance," *Eur. J. Transp. Infrastruct. Res.*, 2001, doi: https://doi.org/10.18757/ejtir.2001.1.4.3506.
- [77] B. Ripke and W. Nawabi, "RAMS and LCC for railway infrastructure Part 4-Combined RAMS and LCC analyses Railway system Traffic control center Infra-structure Substructure Permanent way Ballast Sleeper Fastening Rail Joint ... Switches and crossings ... Rolling stock," 2014.

How to cite this article:

Indrakusuma R, Handoko Y A. RAMS of Railway Infrastructure A Review. *Jurnal Teknologi dan Manajemen.* 2023 Juli; 4(2):163-183. DOI: 10.31284/j.jtm.2023.v4i2.4544